

ارائه شده توسط:

سایت ترجمه فا

مرجع جديدترين مقالات ترجمه شده از نشریات معتبر

NTFS Basics

The Windows NT file system (NTFS) provides a combination of performance, reliability, and compatibility not found in the FAT file system. It is designed to quickly perform standard file operations such as read, write, and search - and even advanced operations such as file-system recovery - on very large hard disks.

Formatting a volume with the NTFS file system results in the creation of several system files and the Master File Table (MFT), which contains information about all the files and folders on the NTFS volume.

The first information on an NTFS volume is the Partition Boot Sector, which starts at sector 0 and can be up to 16 sectors long. The first file on an NTFS volume is the Master File Table (MFT).

The following figure illustrates the layout of an NTFS volume when formatting has finished.

Figure 5-1 Formatted NTFS Volume



This chapter covers information about NTFS. Topics covered are listed below:

NTFS Partition Boot SectorNTFS Master File Table (MFT)NTFS File TypesNTFS File AttributesNTFS System FilesNTFS Multiple Data StreamsNTFS Compressed FilesNTFS & EFS Encrypted Files• Using EFS• EFS Internals• \$EFS Attribute• Issues with EFSNTFS Sparse FilesNTFS Data Integrity and Recoverability

The NTFS file system includes security features required for file servers and high-end personal computers in a corporate environment. The NTFS file system also supports data access control and ownership privileges that are important for the integrity of critical data. While folders shared on a Windows NT computer are assigned particular permissions, NTFS files and folders can have permissions assigned whether they are shared or not. NTFS is the only file system on Windows NT that allows you to assign permissions to individual files.

The NTFS file system has a simple, yet very powerful design. Basically, everything on the volume is a file and everything in a file is an attribute, from the data attribute, to the security attribute, to the file name attribute. Every sector on an NTFS volume that is allocated belongs to some file. Even the file system metadata (information that describes the file system itself) is part of a file.

What's New in NTFS5 (Windows 2000)

Encryption The Encrypting File System (EFS) provides the core file encryption technology used to store encrypted files on NTFS volumes. EFS keeps files safe from intruders who might gain unauthorized physical access to sensitive, stored data (for example, by stealing a portable computer or external disk drive).

Disk Quotas Windows 2000 supports disk quotas for NTFS volumes. You can use disk quotas to monitor and limit disk-space use.

Reparse Points Reparse points are new file system objects in NTFS that can be applied to NTFS files or folders. A file or folder that contains a reparse point acquires additional behavior not present in the underlying file system. Reparse points are used by many of the new storage features in Windows 2000, including volume mount points.

Volume Mount Points Volume mount points are new to NTFS. Based on reparse points, volume mount points allow administrators to graft access to the root of one local volume onto the folder structure of another local volume.

Sparse Files Sparse files allow programs to create very large files but consume disk space only as needed.

Distributed Link Tracking NTFS provides a link-tracking service that maintains the integrity of shortcuts to files as well as OLE links within compound documents.

Partition Boot Sector

Table 5-1 describes the boot sector of a volume formatted with NTFS. When you format an NTFS volume, the format program allocates the first 16 sectors for the boot sector and the bootstrap code.

Table 5-1 NTFS Boot Sector

Byte Offset	Field Length	Field Name
0x00	3 bytes	Jump Instruction
0x03	LONGLONG	OEM ID
0x0B	25 bytes	BPB
0x24	48 bytes	Extended BPB
0x54	426 bytes	Bootstrap Code
0x01FE	WORD	End of Sector Marker

On NTFS volumes, the data fields that follow the BPB form an extended BPB. The data in these fields enables Ntldr (NT loader program) to find the master file table (MFT) during startup. On NTFS volumes, the MFT is not located in a predefined sector, as on FAT16 and FAT32 volumes. For this reason, the MFT can be moved if there is a bad sector in its normal location. However, if the data is corrupted, the MFT cannot be located, and Windows NT/2000 assumes that the volume has not been formatted.

The following example illustrates the boot sector of an NTFS volume formatted while running Windows 2000. The printout is formatted in three sections:

Bytes 0x00- 0x0A are the jump instruction and the OEM ID (shown in bold print). Bytes 0x0B-0x53 are the BPB and the extended BPB. The remaining code is the bootstrap code and the end of sector marker (shown in bold print).

Physical Sector: Cyl 0, Side 1, Sector 1

00000000:EB 52 90 4E 54 46 53 20 -20 20 20 00 02 08 00 00 **.R.NTFS**

- 00000010:00 00 00 00 00 F8 00 00 -3F 00 FF 00 3F 00 00 00?..?...?
- 00000020:00 00 00 00 80 00 80 00 -4A F5 7F 00 00 00

00 00J....

0.0	0.0	00000030:04 00 00	00	00	00	00	00	-54	FF	07	00	00	00
		T 00000040:F6 00 00	00	01	00	00	00	-14	А5	1B	74	C9	1B
74	1C	tt. 00000050:00 00 00	00	FA	33	C0	8E	-D0	BC	00	7C	FB	в8
C0	07	3 00000060:8E D8 E8	16	00	в8	00	0D	-8E	C0	33	DB	C6	06
0E	00		00	68	00	0D	68	-6A	02	СВ	8A	16	24
00	в4	s.hhj\$ 00000080:08 CD 13											
40	66	sf@f	15	05	פם			-0A	гт	00	OF	БО	6
10	00	00000090:0F B6 D1	80	E2	3F	F7	E2	-86	CD	C0	ED	06	41
66	0F	Af.											
		000000A0:B7 C9 66	F7	E1	66	A3	20	-00	C3	в4	41	BB	AA
55	8A	ffAU.											
		000000B0:16 24 00	CD	13	72	0F	81	-FB	55	AA	75	09	F6
C1	01	.\$rU.u			~ ~	~ ~	~ ~	~ ~			~ ~		
00	66	000000C0:74 04 FE tf`ff	06	14	00	C3	66	-60	ΤĘ	06	66	AL	10
00	00	000000D0:03 06 1C	00	66	38	06	20	-00	0 ም	82	32	00	1 ច
66	6A	f;fj	00	00	50	00	20	-00	OF	02	Л	00	112
•••	•	000000E0:00 66 50	06	53	66	68	10	-00	01	00	80	3E	14
00	00	.fP.Sfh>											
		000000F0:0F 85 0C	00	E8	в3	FF	80	-3E	14	00	00	0F	84
61	00	a.											
		00000100:B4 42 8A	16	24	00	16	1F	-8B	F4	CD	13	66	58
5B	07	.B\$fx [00000110:66 58 66	EO	1 17	ΠD	Ъ	66	22	20	66		D7	0.57
18	00	fxfxf3.f	20	TL	ËВ	20	00	-33	DZ	00	UF	в/	아르
10	00	00000120:66 F7 F1	FE	C2	8A	CA	66	-8B	D0	66	C1	EA	10
F7	36	fff6											
		00000130:1A 00 86	D6	8A	16	24	00	-8A	E8	C0	$\mathbf{E4}$	06	0A
CC	в8	\$											
		00000140:01 02 CD	13	0F	82	19	00	-8C	C0	05	20	00	8E
C0	66	f	• •		~-	~-	• •	0	05	6 -			4
66	61	00000150:FF 06 10	00	F.F.	0E	0E	00	-0F.	85	6F.	Б. Б.	07	ΤF.
00	01	00000160:C3 A0 F8	01	E8	09	00	A 0	- FB	01	E8	03	0.0	FB
EB	FE		υŤ	ЦС	05	00	110	10	υŤ	ЦО	00	00	10
		00000170:B4 01 8B	F0	AC	3C	00	74	-09	в4	0E	BB	07	00
CD	10	<.t											
		00000180:EB F2 C3	0D	0A	41	20	64	-69	73	6В	20	72	65
61	64	A disk read		e		• •	e						~ -
~ A	<u> </u>	00000190:20 65 72	72	6F	72	20	6F	-63	63	75	72	72	65
64	00	error occurred.											

		000001A0:0D	0A	4 E	54	4C	44	52	20	-69	73	20	6D	69	73
73	69	NTLDR is m	niss	i											
		000001B0:6E	67	00	0D	0A	4 E	54	4C	-44	52	20	69	73	20
63	6F	ngNTLDR i	s c	0											
		000001C0:6D	70	72	65	73	73	65	64	-00	0D	0A	50	72	65
73	73	mpressedF	res	S											
		000001D0:20	43	74	72	6C	2в	41	6C	-74	2B	44	65	6C	20
74	6F	Ctrl+Alt+Del	. to)											
		000001E0:20	72	65	73	74	61	72	74	-0D	0A	00	00	00	00
00	00	restart	• • •												
		000001F0:00	00	00	00	00	00	00	00	-83	A 0	в3	C9	00	00
55	AA	• • • • • • • • • • • •	• • U	•											

The following table describes the fields in the BPB and the extended BPB on NTFS volumes. The fields starting at 0x0B, 0x0D, 0x15, 0x18, 0x1A, and 0x1C match those on FAT16 and FAT32 volumes. The sample values correspond to the data in this example.

Byte Offset	Field Length	Sample Value	Field Name
0x0B	WORD	0x0002	Bytes Per Sector
0x0D	BYTE	0x08	Sectors Per Cluster
0x0E	WORD	0x0000	Reserved Sectors
0x10	3 BYTES	0x00000	always 0
0x13	WORD	0x0000	not used by NTFS
0x15	BYTE	0xF8	Media Descriptor
0x16	WORD	0x0000	always 0
0x18	WORD	0x3F00	Sectors Per Track
0x1A	WORD	0xFF00	Number Of Heads
0x1C	DWORD	0x3F000000	Hidden Sectors
0x20	DWORD	0x0000000	not used by NTFS
0x24	DWORD	0x80008000	not used by NTFS
0x28	LONGLONG	0x4AF57F000000000	Total Sectors
0x30	LONGLONG	0x04000000000000000	Logical Cluster Number for the file \$MFT
0x38	LONGLONG	0x54FF070000000000	Logical Cluster Number for the file \$MFTMirr
0x40	DWORD	0xF6000000	Clusters Per File Record Segment
0x44	DWORD	0x01000000	Clusters Per Index Block
0x48	LONGLONG	0x14A51B74C91B741C	Volume Serial Number

0x50	DWORD	0x0000000	Checksum
------	-------	-----------	----------

Protecting the Boot Sector

Because a normally functioning system relies on the boot sector to access a volume, it is highly recommended that you run disk scanning tools such as Chkdsk regularly, as well as back up all of your data files to protect against data loss if you lose access to a volume.

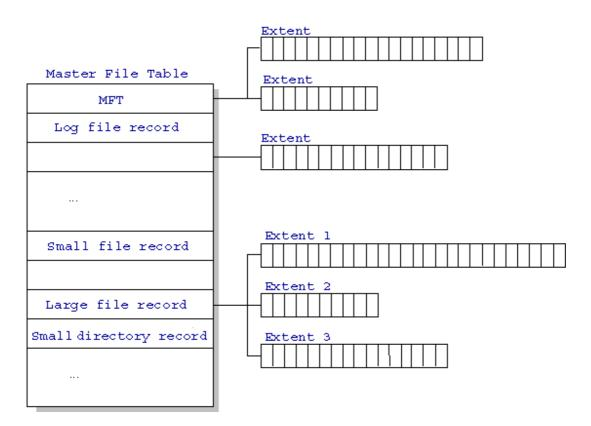
NTFS Master File Table (MFT)

Each file on an NTFS volume is represented by a record in a special file called the master file table (MFT). NTFS reserves the first 16 records of the table for special information. The first record of this table describes the master file table itself, followed by a MFT *mirror record*. If the first MFT record is corrupted, NTFS reads the second record to find the MFT mirror file, whose first record is identical to the first record of the MFT. The locations of the data segments for both the MFT and MFT mirror file are recorded in the boot sector. A duplicate of the boot sector is located at the logical center of the disk.

The third record of the MFT is the log file, used for file recovery. The seventeenth and following records of the master file table are for each file and directory (also viewed as a file by NTFS) on the volume.

Figure provides a simplified illustration of the MFT structure:

Figure 5-2 MFT Structure



The master file table allocates a certain amount of space for each file record. The attributes of a file are written to the allocated space in the MFT. Small files and directories (typically 1500 bytes or smaller), such as the file illustrated in next figure, can entirely be contained within the master file table record.

Figure 5-2 MFT Record for a Small File or Directory:



This design makes file access very fast. Consider, for example, the FAT file system, which uses a file allocation table to list the names and addresses of each file. FAT directory entries contain an index into the file allocation table. When you want to view a file, FAT first reads the file allocation table and assures that it exists. Then FAT retrieves the file by searching the chain of allocation units assigned to the file. With NTFS, as soon as you look up the file, it's there for you to use.

Directory records are housed within the master file table just like file records. Instead of data, directories contain index information. Small directory records reside entirely within the MFT structure. Large

directories are organized into B-trees, having records with pointers to external clusters containing directory entries that could not be contained within the MFT structure.

NTFS File Types

NTFS File Attributes NTFS System Files NTFS Multiple Data Streams NTFS Compressed Files NTFS Encrypted Files Using EFS EFS Internals \$EFS Attribute Issues with EFS NTFS Sparse Files

NTFS File Attributes

The NTFS file system views each file (or folder) as a set of file attributes. Elements such as the file's name, its security information, and even its data, are all file attributes. Each attribute is identified by an attribute type code and, optionally, an attribute name.

When a file's attributes can fit within the MFT file record, they are called resident attributes. For example, information such as filename and time stamp are always included in the MFT file record. When all of the information for a file is too large to fit in the MFT file record, some of its attributes are nonresident. The nonresident attributes are allocated one or more clusters of disk space elsewhere in the volume. NTFS creates the Attribute List attribute to describe the location of all of the attribute records.

Table 5-3 lists all of the file attributes currently defined by the NTFS file system. This list is extensible, meaning that other file attributes can be defined in the future.

Attribute Type	Description
Standard Information	Includes information such as timestamp and link count.
Attribute List	Lists the location of all attribute records that do not

Table 5-3 File Attributes Defined by NTFS

	fit in the MFT record.					
File Name	A repeatable attribute for both long and short file names. The long name of the file can be up to 255 Unicode characters. The short name is the 8.3, case- insensitive name for the file. Additional names, or hard links, required by POSIX can be included as additional file name attributes.					
Security Descriptor	Describes who owns the file and who can access it.					
Data	Contains file data. NTFS allows multiple data attributes per file. Each file typically has one unnamed data attribute. A file can also have one or more named data attributes, each using a particular syntax.					
Object ID	A volume-unique file identifier. Used by the distributed link tracking service. Not all files have object identifiers.					
Logged Tool Stream	Similar to a data stream, but operations are logged to the NTFS log file just like NTFS metadata changes. This is used by EFS.					
Reparse Point	Used for volume mount points. They are also used by Installable File System (IFS) filter drivers to mark certain files as special to that driver.					
Index Root	Used to implement folders and other indexes.					
Index Allocation	Used to implement folders and other indexes.					
Bitmap	Used to implement folders and other indexes.					
Volume Information	Used only in the \$Volume system file. Contains the volume version.					
Volume Name	Used only in the \$Volume system file. Contains the volume label.					

NTFS System Files

NTFS includes several system files, all of which are hidden from view on the NTFS volume. A *system file* is one used by the file system to store its metadata and to implement the file system. System files are placed on the volume by the Format utility.

Table 5-4 Metadata Stored in the Master File Table

System File MFT Purpose of the File	
-------------------------------------	--

File	Name	Record	
Master file table	\$Mft	0	Contains one base file record for each file and folder on an NTFS volume. If the allocation information for a file or folder is too large to fit within a single record, other file records are allocated as well.
Master file table 2	\$MftMirr	1	A duplicate image of the first four records of the MFT. This file guarantees access to the MFT in case of a single-sector failure.
Log file	\$LogFile	2	Contains a list of transaction steps used for NTFS recoverability. Log file size depends on the volume size and can be as large as 4 MB. It is used by Windows NT/2000 to restore consistency to NTFS after a system failure.
Volume	\$Volume	3	Contains information about the volume, such as the volume label and the volume version.
Attribute definitions	\$AttrDef	4	A table of attribute names, numbers, and descriptions.
Root file name index	\$	5	The root folder.
Cluster bitmap	\$Bitmap	6	A representation of the volume showing which clusters are in use.
Boot sector	\$Boot	7	Includes the BPB used to mount the volume and additional bootstrap loader code used if the volume is bootable.
Bad cluster file	\$BadClus	8	Contains bad clusters for the volume.
Security file	\$Secure	9	Contains unique security descriptors for all files within a volume.
Upcase table	\$Upcase	10	Converts lowercase characters to matching Unicode uppercase characters.
NTFS extension file	\$Extend	11	Used for various optional extensions such as quotas, reparse point data, and object identifiers.
		12–15	Reserved for future use.

NTFS Multiple Data Streams

NTFS supports multiple data streams, where the stream name identifies a new data attribute on the file. A handle can be opened to each data stream. A data stream, then, is a unique set of file attributes. Streams have separate opportunistic locks, file locks, and sizes, but common permissions.

This feature enables you to manage data as a single unit. The following is an example of an alternate stream:

myfile.dat:stream2

A library of files might exist where the files are defined as alternate streams, as in the following example:

library:file1
 :file2
 :file3

A file can be associated with more than one application at a time, such as Microsoft® Word and Microsoft® WordPad. For instance, a file structure like the following illustrates file association, but not multiple files:

```
program:source_file
   :doc_file
   :object_file
   :executable_file
```

To create an alternate data stream, at the command prompt, you can type commands such as:

```
echo text>program:source_file
more<program:source_file</pre>
```

Important

When you copy an NTFS file to a FAT volume, such as a floppy disk, data streams and other attributes not supported by FAT are lost.

NTFS Compressed Files

Windows NT/2000 supports compression on individual files, folders, and entire NTFS volumes. Files compressed on an NTFS volume can be read and written by any Windows-based application without first being decompressed by another program.

Decompression occurs automatically when the file is read. The file is compressed again when it is closed or saved. Compressed files and folders have an attribute of \mathbf{C} when viewed in Windows Explorer.

Only NTFS can read the compressed form of the data. When an application such as Microsoft® Word or an operating system command such as **copy** requests access to the file, the compression filter driver decompresses the file before making it available. For example, if you copy a compressed file from another Windows NT/2000–based computer to a compressed folder on your hard disk, the file is decompressed when read, copied, and then recompressed when saved.

This compression algorithm is similar to that used by the Windows 98 application DriveSpace 3, with one important difference — the limited functionality compresses the entire primary volume or logical volume. NTFS allows for the compression of an entire volume, of one or more folders within a volume, or even one or more files within a folder of an NTFS volume.

The compression algorithms in NTFS are designed to support cluster sizes of up to 4 KB. When the cluster size is greater than 4 KB on an NTFS volume, none of the NTFS compression functions are available.

Each NTFS data stream contains information that indicates whether any part of the stream is compressed. Individual compressed buffers are identified by "holes" following them in the information stored for that stream. If there is a hole, NTFS automatically decompresses the preceding buffer to fill the hole.

NTFS provides real-time access to a compressed file, decompressing the file when it is opened and compressing it when it is closed. When writing a compressed file, the system reserves disk space for the uncompressed size. The system gets back unused space as each individual compression buffer is compressed.

EFS - Encrypting File System. Encrypted Files and Folders (NTFS5 only)

The Encrypting File System (EFS) provides the core file encryption technology used to store encrypted files on NTFS volumes. EFS keeps files safe from intruders who might gain unauthorized physical access to sensitive, stored data (for example, by stealing a portable computer or external disk drive).

Users work with encrypted files and folders just as they do with any other files and folders. Encryption is transparent to the user who encrypted the file; the system automatically decrypts the file or folder when the user accesses. When the file is saved, encryption is reapplied. Users who are not authorized to access the encrypted files or folders transparently receive an "Access denied" message if they try to open, copy, move, or rename the encrypted file or folder. The exact message text may vary depending on application which tries to access the file, because it is related not to user rights for file but to ability of EFS to decrypt file using user's private key.

EFS has the following benefits over 3rd party encrypting applications:

- 1. It is transparent for user and any applications. There's no risk for user to forget to encrypt file and leave data unprotected. Once file or folder is marked as encrypted, it will be encrypted in background without interaction with user. User does not need to remember password to decrypt files.
- 2. Strong key security. In contrast to other solutions when keys are based on user entered pass-phrase, EFS generates keys which are tolerant to dictionary based attacks.
- 3. All encrypting/decrypting processes are performed in kernel mode, excluding the risk of leaving key in paging file, from where it could be possibly extracted.
- 4. EFS provides data recovery mechanism which is valuable in business environment, giving an organization an opportunity to restore data even if the employee who encrypted it left the company.

<u>Using EFS</u>

EFS Data Recovery Tools

EFS Internals

Windows Password Recovery Tools

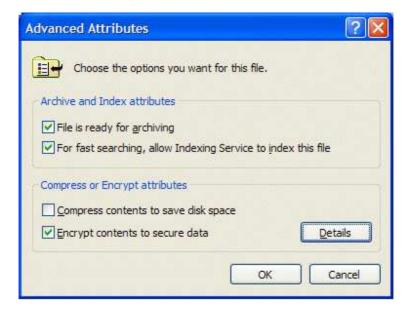
\$EFS Attribute

Issues with EFS

EFS - Encrypting File System. Encrypted Files and Folders (NTFS5 only)

Using EFS

User can invoke EFS features through Windows Explorer or by using a command-line utility called **cipher.exe**. To use Windows Explorer to encrypt file, open File property window by right clicking on file name. Click **Advanced...** button - Advanced Attributes dialog will be opened allowing you to mark file as encrypted.



Before saving new settings Windows will prompt user to encrypt file only or the whole folder. It address very important issue - while the file itself could be perfectly protected, the application which opens the file may create a temporary copies of the file while working with the document. The example is Microsoft Word. When user opens encrypted document, EFS decrypts it transparently for Word. Then during the work, Word creates temporary hidden file where it automatically saves the document in the process of editing and deletes it on the exit. This hidden file presents a real breach in security because it contains user data in plain (not encrypted) form. Encrypting the whole folder instead of file only solves this problem.

Eneryp	tion Warning 🛛 🛛 🔀
⚠	You have chosen to encrypt a file that is not in an encrypted folder. The file can become decrypted when it is modified. Because files saved in encrypted folders are encrypted by default, it is recommended that you encrypt the file and the parent folder. What do you want to do?
□ <u>A</u> lwa	Encrypt the file and the parent folder Encrypt the file only ays encrypt only the file OK Cancel

EFS - Encrypting File System. Encrypted Files and Folders (NTFS5 only)

EFS Internals

EFS uses symmetric key encryption in combination with public key technology to protect files. File data is being encrypted with symmetric algorithm (DESX). The key, used in symmetric encryption is called *File Encryption Key* (FEK). The FEK in its own turn is encrypted with a public/private key algorithm (RSA) and stored along with the file. The reason why two different algorithms are used is the speed of encryption. The performance burden of asymmetric algorithms is too much to use them for encrypting a large amount of data. Symmetric algorithms are about 1000 times faster making their suitable for encrypting of large amounts of data.

As a first setp to encrypt file, NTFS creates a log file called Efs0.log in System Volume Information folder on the same drive, as encrypted file. Then EFS aquires access CryptoAPI context. It uses Microsoft Base Cryptographic Provider 1.0 as cryptographic provider. Having the crypto context open, EFS generate File Encryption Key (FEK).

The next step is to get public/private key pair; if it does not exist at this stage (the case when EFS invoked first time), EFS generate a new pair. EFS uses 1024-bit RSA algorithm to encrypt FEK.

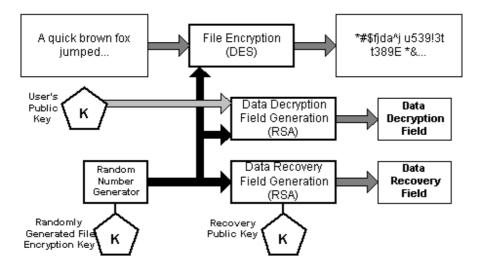
Then, EFS creates Data Decryption Field (DDF) for the current user, where it places FEK and encrypts it with public key. If recovery agent is defined by system policy, EFS creates also Data Recovery Field (DRF) and places there FEK encrypted with public key of recover agent. A separate DRA is created for every recovery agent defined. Please note, that on Windows XP not included into domain, there's no recovery agent is defined, so this step is omitted.

Now a temporary file Efs0.tmp is created in the same folder as the file being encrypted. The contents of original file (plain text) is copied into temporary file, after that the original is overwritten with encrypted data. By default, EFS uses DESX algorithm with 128-bit key to encrypt file data, but Windows could be also configured to use stronger 3DES algorithm with 168-bit key. In that case FIPS compliant algorithms usage must be turned on in LSA policy (it is disabled by default):

System cryptography: Use FIPS compliant algorithms ? 🔀
Local Security Setting
System cryptography: Use FIPS compliant algorithms for encryption, hashing, and signing
 Enabled Disabled
OK Cancel Apply

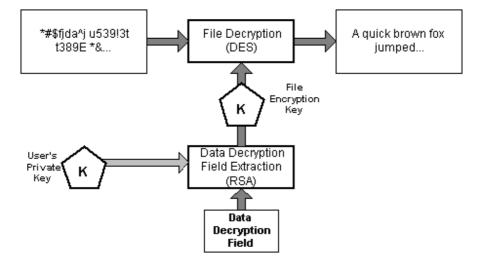
EFS uses the registry to determine if it will use DESX or 3DES. If HKLM\SYSTEM\CurrentControlSet\Control\LSA\FipsAlgorithmPolicy = 1, then 3DES will be used. If not, then EFS checks HKLM\Software\Microsoft\Windows NT\CurrentVersion\EFS\AlgorithmID (this value may not be present); if present, it will have ID CALG_3DES or CALG_DESX, otherwise, DESX should be used.

After encryption is done, temporary and log files are deleted.



After file is encrypted, only users who has correspondent DDF or DRF can access the file. This mechanism is separate from common security meaning that beside rights to access file, the file must have its FEK encrypted with user's public key. Only user who can decrypt FEK with his own private key, can access the file. The consequence is, that user, who has access to the file, can encrypt it thus preventing the owner to access his own file. Initially only one DDF is created for user who encrypts the file, but later he can add extra users to key ring. In this case EFS simply decrypts FEK with private key of user who wants to give access to the file to another user, and encrypts FEK with public key of target user, thus creating a new DDF which is stored along with the first one.

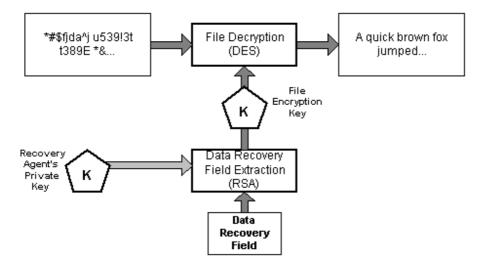
The decryption process is opposite to encryption:



First, system checks if user has a private key used by EFS. If yes, it reads EFS attributes and walk through the DDF ring looking for DDF for

current user. If DDF is found, user's private key is used to decrypt FEK extracted from DDF. Using decrypted FEK, EFS decrypts file data. It should be noticed that file never decrypted in whole but rather by sectors when upper level module requests particular sector.

Recovery process is similar to decryption, except that it uses the recovery agent's private key to decrypt the FEK in the DRF, not in DDF:



DRA policy is implemented differently for Windows 2000 and Windows XP. In Windows 2000 by default on computers, not included into domain, local Administrator is added to Public Key Policy as Encrypted Data Recovery Agent. So, when user encrypts file, both DDF and DRF fields are created. If the last DRA is deleted, the whole EFS functionality is turned off and it is not possible to encrypt file anymore.

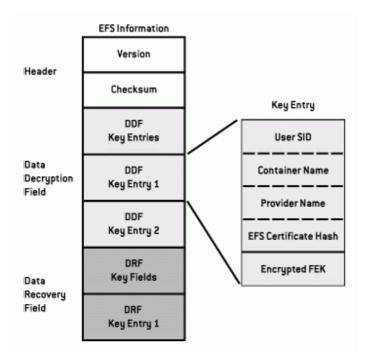
Error Ap	plying Attributes		X
	An error occurred applying a	ttributes to the f	ile:
•	C:\Test\test.txt		
	There is no valid encryption r this system.	ecovery policy c	onfigured for
	Ignore Ignore All	<u>R</u> etry	Cancel

In Windows XP the situation is different. Since majority of home users working standalone do not need anybody else to be able to decrypt file except themselves, there's no need in data recovery agents, so there's no DRA included into Public Key Policy and EFS works without DRA. In this case only DDF field is created for encrypted file.

EFS - Encrypting File System. Encrypted Files and Folders (NTFS5 only)

\$EFS Attribute

When NTFS encrypts file, it sets flag Encrypted (0x4000) for the file and creates EFS attribute for the file where it stores DDFs and DDRs. This attribute has Attribute ID = 0x100 in NTFS and can be pretty lengthy, occupying from 0.5K to several kilobytes depending on number of DDFs and DRFs.



Here's an example of \$EFS attribute with more details.

00000000	~	00	0.0	00	~~	~~	~~	~~	0.1	~~	~~	~~	~~	~~	~~	~~	74
00000000			90	00 99		90		00		00				00		00	
00000010	D7 93	4C A5	90 51	37	3D	90 A7	68 77	42 13	в4 81	FA F7		CF AD	E1	9E 7C	B1	D9 AB	ЧLђ™=ђhВґъяпбћ±Щ
00000020	00	00	00	00	00	00	00	00	00	00	00	00	АВ 00	00	00	00	°ľQ7ŕ§w.ŕчc-«∣©«
00000030	54	00	00	00	54	02	00	00	00	00	00	00	00	00	00	00	
00000040	00	00	00	00	01	00	00	00	FC	01	00	00	14	00	00	00	TT
00000060	80	00	00	00	70	01	00	00	00	00	00	00	68	01	00	00	ь Б
00000070	10	00	00	00	03	00	00	00	30	01	00	00	38	00	00	00	
00000080	00	00	00	00	00	00	00	00	01	05	00	00	00	00	00	05	
00000090	15	00	00		5A	56	в3	78	10	36	54	29	A8	51	FF	09	ZVix.6T)ЁQя.
000000A0	DO	04	00		14	00	00	00	14	00	00	00	28	00	00	00	P
000000B0	72	00	00	00	C8	00	00	00	F7	C4	91	89	AD	29	24	D7	rИчД '%-) \$Ч
000000000	78	6E	6E	9B	EE	CC	64	D5	14	6D	71		136	00	35	00	xnn >oMdX.mqU6.5.
000000000	39	00	37	00	64	00	31	00	64	00	62	00	2D	00	31	00	9.7.d.1.d.b1.
000000E0	63	00	32	00	63	00	2D	00	34	00	31	00	36	00	31	00	c.2.c4.1.6.1.
000000F0	2D	00	62	00	32	00	37	00	66	00	2D	00	32	00	65	00	b.2.7.f2.e.
00000100	66	00	31	00	38	00	36	00	65	00	39	00	36	00	64	00	f.1.8.6.e.9.6.d.
00000110	65	00	63	00	00	00	4D	00	69	00	63	00	72	00	6F	00	e.cM.i.c.r.o.
00000120	73	00	6F	00	66	00	74	00	20	00	42	00	61	00	73	00	s.o.f.tB.a.s.
00000130	65	00	20	00	43	00	72	00	79	00	70	00	74	00	6F	00	eC.r.y.p.t.o.
00000140	67	00	72	00	61	00	70	00	68	00	69	00	63	00	20	00	g.r.a.p.h.i.c
00000150	50	00	72	00	6F	00	76	00	69	00	64	00	65	00	72	00	P.r.o.v.i.d.e.r.
00000160	20	00	76	00	31	00	2E	00	30	00	00	00	4F	00	55	00	.v.10 <mark>0.U.</mark>
00000170	ЗD	00	45	00	46	00	53	00	20	00	46	00	69	00	6C	00	=.E.F.SF.i.l.
00000180	65	00	20	00	45	00	6E	00	63	00	72	00	79	00	70	00	eE.n.c.r.y.p.
00000190	74	00	69	00	6F	00	6E	00	20	00	43	00	65	00	72	00	t.i.o.nC.e.r.
000001A0	74	00	69	00	66	00	69	00	63	00	61	00	74	00	65	00	t.i.f.i.c.a.t.e.
000001B0	2C	00	20	00	4C	00	ЗD	00	45	00	46	00	53	00	2C	00	,L.=.E.F.S.,.
000001C0	20	00	43	00	4E	00	ЗD	00	6F	00	6C	00	65	00	67	00	.C.N.=.o.l.e.g.
000001D0	61	00	00	00	EB	11	78	3E	0E	4B	72	0A	65	80	08	24	а,л.x>.Kr.eЪ.\$
000001E0	86	08	C4	43	73	C3	5D	1A	6F	77	76	8D	7C	DC	F5	C1	†.ДCsГ].owvЌ ЬxБ
					0.5	1 5	84	39	32	BD	вO	50	63	4A	0E	C3	
000001F0	44	25	55	4C	C5	15	04	22	52	ЪЪ	20			-16	UL	05	D%ULE."92S°PcJ.F
00000200	32	вс	C4	AЗ	28	6D	29	D3	C6	71	DA	AA	56	8E	5F	02	2јДЈ (m) УЖфЪЄѴЋ
00000200 00000210	32 AE	вс 66	C4 D7	АЗ 22	28 17	6D D0	29 D1	D3 AD	C6 5C	71 EF	DA D1	AA A2	56 83	8E 19	5F 0A	02 3E	2јдј(m) Ужање VЋ ®fч".РС-\пСў́ѓ>
00000200 00000210 00000220	32 AE 4E	вс 66 9А	C4 D7 3E	A3 22 7C	28 17 74	6D D0 66	29 D1 E5	D3 AD AD	C6 5C C5	71 EF D1	DA D1 26	AA A2 41	56 83 04	8E 19 E7	5F 0A 1E	02 3E BD	2jДJ(m)УЖфЪЄVЪ ®fч".PC-\пСў́́р> Nљ> tfe-EC&A.з.S
00000200 00000210 00000220 00000230	32 AE 4E 6C	BC 66 9A C0	C4 D7 3E 5C	A3 22 7C 39	28 17 74 C2	6D D0 66 F6	29 D1 E5 32	D3 AD AD 28	C6 5C C5 A5	71 EF D1 25	DA D1 26 4A	AA A2 41 AD	56 83 04 42	8E 19 E7 BF	5F 0A 1E 10	02 3E BD 5F	2jДJ(m)УЖфЪЄVЪ. ®fЧ".РС-\пСў́́́́́́́́́́́́́́́́́́́́́́́́́́́́́́́́́́́́
00000200 00000210 00000220 00000230 00000240	32 AE 4E 6C 70	BC 66 9A C0 5C	C4 D7 3E 5C 9D	A3 22 7C 39 6E	28 17 74 C2 34	6D D0 66 F6 09	29 D1 E5 32 25	D3 AD AD 28 25	C6 5C C5 A5 1B	71 EF D1 25 53	DA D1 26 4A 4D	AA A2 41 AD D8	56 83 04 42 2E	8E 19 E7 BF F2	5F 0A 1E 10 38	02 3E BD 5F 2D	2jДJ(m)УЖqЪЄVЪ. ®fЧ".РС-\пСў́́́́́́́́́́́́́́́́́́́́́́́́́́́́́́́́́́́́
00000200 00000210 00000220 00000230 00000240 00000250	32 AE 4E 6C 70 7F	BC 66 9A C0 5C 49	C4 D7 3E 5C 9D 28	A3 22 7C 39 6E 52	28 17 74 C2 34 01	6D D0 66 F6 09 00	29 D1 E5 32 25 00	D3 AD AD 28 25 00	C6 5C C5 A5 1B 6C	71 EF D1 25 53 01	DA D1 26 4A 4D 00	AA A2 41 AD D8 00	56 83 04 42 2E 14	8E 19 E7 BF F2 00	5F 0A 1E 10 38 00	02 3E BD 5F 2D 00	2jДJ(m)УЖqЪЄVЪ. ©fЧ".РС-\пСў́́́́́́́́́́́́́́́́́́́́́́́́́́́́́́́́́́́́
00000200 00000210 00000220 00000230 00000240 00000250 00000260	32 AE 4E 6C 70 7F 80	BC 66 9A C0 5C 49 00	C4 D7 3E 5C 9D 28 00	A3 22 7C 39 6E 52 00	28 17 74 C2 34 01 EC	6D D0 66 F6 09 00 00	29 D1 E5 32 25 00 00	D3 AD 28 25 00 00	C6 5C C5 A5 1B 6C 00	71 EF 25 53 01 00	DA D1 26 4A 4D 00 00	AA A2 41 AD D8 00 00	56 83 04 42 2E 14 D8	8E 19 E7 BF F2 00 00	5F 0A 1E 10 38 00 00	02 3E BD 5F 2D 00 00	2jДJ(m)УЖqЪЄVЪ. ©fЧ".PC-\nCў́ŕ> Nъ> tfe-EC&A.s.S lA\9Bц2(ľ&J-BĨ p\źn4.%%.SMU.T8- DI(Rl ЪмШ.
00000200 00000210 00000220 00000230 00000240 00000250 00000260 00000270	32 AE 6C 70 7F 80 1C	BC 66 9A C0 5C 49 00 00	C4 D7 3E 5C 9D 28 00 00	A3 22 7C 39 6E 52 00 00	28 17 74 C2 34 01 EC 03	6D D0 66 F6 09 00 00 00	29 D1 E5 32 25 00 00 00	D3 AD 28 25 00 00 00	C6 5C A5 1B 6C 00 A0	71 EF D1 25 53 01 00 00	DA D1 26 4A 4D 00 00 00	AA A2 41 AD D8 00 00 00	56 83 04 42 2E 14 D8 38	8E 19 E7 BF F2 00 00 00	5F 0A 1E 10 38 00 00 00	02 3E BD 5F 2D 00 00 00	2jДJ(m)УЖqЪЄVЪ. ©fЧ".PC-\nCў́ŕ> Nъ> tfe-EC&A.s.S lA\9Bц2(l'&J-Bĩ p\kn4.%%.SMII.T8- DI(Rl ъм
00000200 0000210 00000230 00000240 00000250 00000260 00000270 00000280	32 AE 6C 70 7F 80 1C 00	BC 66 9A C0 5C 49 00 00 00	C4 D7 3E 5C 9D 28 00 00 00	A3 22 7C 39 6E 52 00 00 00	28 17 74 22 34 01 EC 03 00	6D D0 66 F6 09 00 00 00 00	29 D1 E5 32 25 00 00 00 00	D3 AD 28 25 00 00 00 00	C6 5C C5 1B 6C 00 A0 01	71 EF D1 25 53 01 00 00 05	DA D1 26 4D 00 00 00 00	AA A2 41 D8 00 00 00 00	56 83 04 42 2E 14 D8 38 00	8E 19 E7 F2 00 00 00 00	5F 0A 1E 10 38 00 00 00 00	02 3E BD 5F 2D 00 00 00 00	2jДJ(m)УЖqЪЄVЪ. ®fЧ".PC-\nCўŕ.> Nъ> tfe-EC&A.s.S lA\9Bц2(ľ%J-Bĭ p\źn4.%%.SMU.T8- DI(Rl BM
00000200 0000210 00000230 00000240 00000250 00000260 00000270 00000280 00000290	32 AE 4C 70 7F 80 1C 00 15	BC 9A C0 5C 49 00 00 00 00	C4 D7 3E 5C 9D 28 00 00 00 00	A3 22 7C 39 6E 52 00 00 00	28 17 74 22 34 01 EC 03 00 5A	6D D0 66 F6 09 00 00 00 00 56	29 D1 E5 32 25 00 00 00 00 B3	D3 AD 28 25 00 00 00 00 00 78	C6 5C C5 A5 1B 6C 00 A0 01	71 EF D1 25 53 01 00 00 05 36	DA D1 26 4A 4D 00 00 00 00 54	AA A2 41 D8 00 00 00 00 29	56 83 04 42 2E 14 D8 38 00 A8	8E 19 E7 F2 00 00 00 00 51	5F 0A 1E 10 38 00 00 00 00 FF	02 3E BD 5F 2D 00 00 00 00 05 09	2 jДJ (m) УЖqЪЄVЪ ®fЧ".РС-\пСў́́́́́́́́́́́́́́́́́́́́́́́́́́́́́́́́́́́́
00000200 0000210 00000230 00000240 00000250 00000260 00000270 00000280 00000290 000002A0	32 AE 6C 70 7F 80 1C 00 15 F4	BC 66 9A C0 5C 49 00 00 00 00 00	C4 D7 3E 5C 9D 28 00 00 00 00 00	A3 22 7C 39 6E 52 00 00 00 00	28 17 74 C2 34 01 EC 03 00 5A 14	6D D0 66 F6 09 00 00 00 00 56 00	29 D1 E5 32 25 00 00 00 00 B3 00	D3 AD 28 25 00 00 00 00 00 78 00	C6 5C C5 A5 1B 6C 00 A0 01 1C 14	71 EF D1 25 53 01 00 00 05 36 00	DA D1 26 4A 00 00 00 00 54 00	AA A2 41 AD 00 00 00 00 29 00	56 83 04 42 2E 14 D8 38 00 A8 00	8E 19 E7 BF 72 00 00 00 00 51 00	5F 0A 1E 10 38 00 00 00 00 FF 00	02 3E BD 5F 2D 00 00 00 05 09 00	2 jДJ (m) УЖqЪЄVЪ ®fЧ".PC-\пСў́́́́́́́́́́́́́́́́́́́́́́́́́́́́́́́́́́́́
00000200 0000210 00000230 00000240 00000250 00000260 00000270 00000280 00000280 00000280 00000280	32 AE 4C 70 7F 80 1C 00 15 F4 00	BC 66 9A C0 5C 49 00 00 00 00 00 01 00	C4 D7 3E 5C 9D 28 00 00 00 00 00	A3 22 7C 39 6E 52 00 00 00 00 00	28 17 74 C2 34 01 EC 03 00 5A 14 28	6D D0 66 F6 09 00 00 00 00 56 00 00	29 D1 E5 32 25 00 00 00 00 B3 00 00	D3 AD 28 25 00 00 00 00 00 78 00 00	C6 5C C5 A5 1B 6C 00 A0 01 1C 14 27	71 EF D1 25 53 01 00 00 05 36 00 97	DA D1 26 4A 00 00 00 00 54 00 98	AA A2 41 AD 00 00 00 00 29 00 17	56 83 04 42 2E 14 08 38 00 88 00 87	8E 19 E7 BF F2 00 00 00 00 51 00 11	5F 0A 1E 10 38 00 00 00 00 FF 00 9A	02 3E BD 5F 2D 00 00 00 05 09 00 B9	2 jДJ (m) УЖqЪЄVЪ ®fЧ".PC-\пСў́́́́́́́> Nь> tfe-EC&A.s.S lA\9Bц2(Ґ%J-Bĩ p\ќn4.%%.SMШ.т8- □I(Rl БмШ 8 8 2Vix.6T)ЁQя. ф
00000200 0000210 00000230 00000240 00000250 00000260 00000270 00000280 00000280 00000280 00000280 00000280	32 AE 4C 70 7F 80 1C 00 15 F4 00 AA	BC 66 9A C0 5C 49 00 00 00 00 00 01 00 47	C4 D7 3E 5C 9D 28 00 00 00 00 00 00 00 24	A3 22 7C 39 6E 52 00 00 00 00 00 00 8A	28 17 74 22 34 01 EC 03 00 5A 14 28 D9	6D D0 66 F6 09 00 00 00 56 00 00 00 E6	29 D1 E5 32 25 00 00 00 B3 00 00 00 A1	D3 AD 28 25 00 00 00 00 00 78 00 00 00	C6 5C C5 A5 1B 6C 00 A0 01 1C 14 27 63	71 EF D1 25 53 01 00 00 05 36 00 97 75	DA D1 26 4A 00 00 00 00 54 00 54 98 9F	AA A2 41 AD 00 00 00 29 00 17 7A	56 83 04 42 2E 14 08 38 00 A8 00 B7 4F	8E 19 E7 F2 00 00 00 51 00 11 00	5F 0A 1E 10 38 00 00 00 00 FF 00 9A 55	02 3E BD 5F 2D 00 00 00 05 09 00 B9 00	2 jДJ (m) УЖqЪЄVЪ @fЧ".PC-\пСў́́́́́́́> Nь> tfe-EC&A.s.S lA\9Bц2(l'%J-Bĩ p\ќn4.%%.SMШ.т8- □I(Rl БМШ 8 2Vix.6T)ЁQя. ф
00000200 0000210 00000230 00000240 00000250 00000260 00000270 00000280 00000280 00000280 00000280 00000280 00000280 00000280	32 AE 6C 70 7F 80 1C 00 15 F4 00 AA 3D	BC 66 9A C0 5C 49 00 00 00 00 00 01 00 47 00	C4 D7 3E 5C 9D 28 00 00 00 00 00 00 24 45	A3 22 7C 39 6E 52 00 00 00 00 00 00 8A 00	28 17 74 22 34 01 EC 03 00 5A 14 28 D9 46	6D D0 66 F6 09 00 00 00 56 00 00 E6 00	29 D1 E5 32 25 00 00 00 B3 00 00 B3 00 00 B3 00 00 B3	D3 AD 28 25 00 00 00 00 78 00 00 00 00 0E 00	C6 5C C5 1B 6C 00 A0 01 1C 14 27 63 20	71 EF D1 25 53 01 00 00 05 36 00 97 75 00	DA D1 26 4A 00 00 00 00 54 00 54 00 98 9F 46	AA A2 41 AD 00 00 00 29 00 29 00 17 7A 00	56 83 04 42 2E 14 D8 38 00 A8 00 B7 4F 69	8E 19 E7 F2 00 00 00 00 51 00 11 00 00	5F 0A 1E 10 38 00 00 00 00 FF 00 9A 55 6C	02 3E BD 5F 2D 00 00 05 09 00 B9 00 00	2jДJ(m)УЖqЪЄVЪ @fΨ".PC-\nCўŕ> Nѣ> tfe-EC&A.s.S lA\9Bų2(l'%J-Bĭ p\ќn4.%%.SMU.T8- DI(Rl BMII BMII CZVix.6T)ÊQЯ. ф CG\$BЩЖЎ.CUµZO.U. =.E.F.SF.i.L.
00000200 0000210 00000230 00000240 00000250 00000260 00000270 00000280 00000280 00000280 00000280 00000280 00000280 00000280	32 AE 4C 70 7F 80 1C 00 15 F4 00 AA 3D 65	BC 66 9A C0 5C 49 00 00 00 00 00 47 00 00	C4 D7 3E 5C 9D 28 00 00 00 00 00 00 24 45 20	A3 22 7C 39 6E 52 00 00 00 00 00 8A 00 00	28 17 74 22 34 01 EC 03 00 5A 14 28 D9 46 45	6D D0 66 F6 09 00 00 56 00 56 00 00 E6 00	29 D1 E5 32 25 00 00 00 B3 00 00 B3 00 00 A1 53 6E	D3 AD 28 25 00 00 00 00 78 00 00 00 0E 00 00	C6 5C A5 1B 6C 00 A0 01 1C 14 27 63 20 63	71 EF D1 25 53 01 00 05 36 00 97 75 00 00	DA D1 26 4A 00 00 00 54 00 54 00 98 9F 46 72	AA A2 41 AD 00 00 00 29 00 29 00 17 7A 00 00	56 83 04 42 2E 14 D8 38 00 A8 00 A8 00 B7 4F 69 79	8E 19 E7 F2 00 00 00 51 00 51 00 11 00 00 00	5F 0A 1E 10 38 00 00 00 00 FF 00 55 6C 70	02 3E BD 5F 2D 00 00 05 09 00 89 00 00 00 00	2jДJ(m)УЖqЪЄVЪ @fΨ".PC-\nCўŕ.> Nѣ> tfe-EC&A.s.S lA\9Bų2(l'%J-Bĩ p\ќn4.%%.SMII.T8- DI(Rl BMII
00000200 0000210 00000230 00000240 00000250 00000260 00000270 00000280 00000280 00000280 00000280 00000280 00000280 00000280 00000280 00000280	32 AE 4C 70 7F 80 1C 00 15 F4 00 AA 3D 65 74	BC 9A C0 5C 49 00 00 00 00 01 00 47 00 00 00 00	C4 D7 3E 9D 28 00 00 00 00 00 24 45 20 69	A3 22 7C 39 6E 52 00 00 00 00 00 00 8A 00	28 17 74 01 EC 03 00 5A 14 28 D9 46 45 6F	6D D0 66 F6 09 00 00 56 00 00 E6 00 00 00	29 D1 E5 32 25 00 00 00 00 B3 00 00 A1 53 6E 6E	D3 AD 28 25 00 00 00 00 78 00 00 00 00 00 00 00 00 00 00 00 00	C6 5C A5 1B 6C 00 A0 01 1C 14 27 63 20 63	71 EF D1 25 53 01 00 00 05 36 00 97 75 00 00 00 00	DA D1 26 4A 00 00 00 54 00 54 00 98 9F 46 72 43	AA A2 41 D8 00 00 00 29 00 29 00 17 7A 00 00 00 00	56 83 04 42 2E 14 08 38 00 A8 00 B7 4F 69 79 65	8E 19 E7 F2 00 00 00 51 00 51 00 11 00 00 00 00 00	5F 0A 1E 10 38 00 00 00 00 FF 00 55 6C 70 72	02 3E BD 5F 2D 00 00 00 00 00 00 00 00 00 00 00 00 00	2jДJ(m)УЖqЪЄVЪ ®fЧ".PC-\nCўŕ.> Nѣ> tfe=EC&A.s.S lA\9Bų2(l'%J-Bĩ p\źn4.%%.SMII.T8= DI(Rl bMII c
00000200 0000210 0000220 0000230 0000240 0000250 0000220 0000220 0000220 00000280 00000280 00000280 00000280 00000280 00000220 00000250 00000250	32 AE 4C 70 7F 80 1C 00 15 F4 00 AA 3D 65 74 74	BC 66 9A C0 5C 49 00 00 00 00 47 00 00 00 00 00	C4 D7 3E 5C 9D 28 00 00 00 00 00 00 00 24 45 20 69 69	A3 22 7C 39 6E 52 00 00 00 00 00 8A 00 00 00	28 17 74 C2 34 01 EC 03 00 5A 14 28 D9 46 45 6F 66	6D D0 66 F6 09 00 00 00 56 00 00 00 00 00 00 00 00 00 00	29 D1 E5 32 25 00 00 00 83 00 00 83 00 00 83 66 62 62 62 69	D3 AD 28 25 00 00 00 00 78 00 00 00 00 00 00 00 00 00 00 00 00 00	C6 5C A5 1B 6C 00 A0 01 1C 14 27 63 20 63 20 63	71 EF D1 25 53 01 00 00 97 75 00 00 00 00 00 00	DA D1 26 4A 4D 00 00 00 54 00 98 9F 46 72 43 61	AA A2 41 D8 00 00 00 29 00 29 00 17 7A 00 00 00 00 00	56 83 04 42 2E 14 D8 38 00 A8 00 B7 4F 69 79 65 74	8E 19 E7 BF F2 00 00 00 51 00 00 00 00 00 00 00	5F 0A 1E 10 38 00 00 00 00 FF 00 9A 55 6C 70 72 65	02 3E BD 5F 2D 00 00 00 00 00 89 00 00 00 00 00 00 00 00 00 00 00	2jДJ(m)УЖqЪЄVЪ @fΨ".PC-\nCўŕ.> Nѣ> tfe=EC&A.s.S lA\9Bų2(l'%J=Bĭ p\ќn4.%%.SMII.T8= DI(Rl BMII
00000200 0000210 00000230 00000240 00000250 00000260 00000270 00000280 00000280 00000280 00000280 00000280 00000280 00000280 00000280 00000280	32 AE 4E 6C 70 7F 80 1C 00 15 F4 00 AA 3D 65 74 74 2C	BC 66 9A C0 5C 49 00 00 00 00 00 47 00 00 00 00 00 00 00	C4 D7 3E 5C 28 00 00 00 00 00 00 00 24 45 20 69 69 20	A3 22 7C 39 6E 52 00 00 00 00 00 8A 00 00 00 00 00 00	28 17 74 C2 34 01 EC 03 00 5A 14 28 D9 46 45 6F 66 4C	6D D0 66 F6 09 00 00 00 00 00 00 00 00 00 00 00 00	29 D1 E5 32 25 00 00 00 00 83 00 00 83 00 00 83 65 65 65 69 3D	D3 AD 28 25 00 00 00 00 78 00 00 00 00 00 00 00 00 00 00 00 00 00	C6 5C C5 A5 1B 6C 00 A0 01 1C 14 27 63 20 63 20 63 45	71 EF D1 25 53 01 00 00 05 36 00 97 75 00 00 00 00	DA D1 26 4A 4D 00 00 00 54 00 98 9F 46 72 43 61 46	AA A2 41 D8 00 00 00 29 00 29 00 17 7A 00 00 00 00 00 00 00	56 83 04 42 2E 14 08 38 00 A8 00 B7 69 79 65 74 53	8E 19 E7 F2 00 00 00 00 51 00 00 00 00 00 00 00 00 00	5F 0A 1E 10 38 00 00 00 00 00 FF 00 9A 55 6C 70 72 65 2C	02 3E BD 5F 2D 00 00 00 00 00 00 00 00 00 00 00 00 00	2jДJ(m) УЖqЪЄVЪ @fΨ".PC-\nCўŕ.> Nѣ> tfe=EC&A.s.S lA\9Bų2(l'%J-Bĩ p\źn4.%%.SMII.T8= DI(Rl BMII
00000200 0000210 00000230 00000240 00000250 00000260 00000270 00000280 00000280 00000280 00000280 00000280 00000280 00000280 00000280 00000280 00000280 00000280	32 AE 4C 70 7F 80 1C 00 15 F4 00 AA 3D 65 74 74 2C 20	BC 66 9A C0 5C 49 00 00 00 00 00 47 00 00 00 00 00 00 00 00	C4 D7 3E 5C 28 00 00 00 00 00 00 00 00 00 24 45 20 69 69 20 43	A3 22 7C 39 6E 52 00 00 00 00 00 8A 00 00 00 00 00 00 00 00	28 17 74 C2 34 01 EC 03 00 5A 14 28 D9 46 45 6F 66 4C 4E	6D D0 66 F6 09 00 00 00 00 00 00 00 00 00 00 00 00	29 D1 E5 32 25 00 00 00 00 83 00 00 83 00 00 83 66 62 69 3D 3D	D3 AD 28 25 00 00 00 00 78 00 00 00 00 00 00 00 00 00 00 00 00 00	C6 5C 5S 1B 6C 00 A0 01 1C 14 27 63 20 63 20 63 45 41	71 EF D1 25 33 01 00 00 00 97 75 00 00 00 00 00 00 00 00	DA D1 26 4A 4D 00 00 00 00 00 00 00 00 98 9F 46 72 43 61 46 64	AA A2 41 D8 00 00 00 29 00 17 7A 00 00 00 00 00 00 00 00	56 83 04 42 2E 14 D8 38 00 A8 00 B7 69 79 65 74 53 6D	8E 19 E7 F2 00 00 00 00 00 00 00 00 00 00 00 00 00	5F 0A 1E 10 38 00 00 00 00 00 FF 00 9A 55 6C 70 72 65 2C 69	02 3E BD 5F 2D 00 00 00 00 00 00 00 00 00 00 00 00 00	2jДJ(m)УЖqЪЄVЪ @fΨ".PC-\nCўŕ.> Nѣ> tfe=EC&A.s.S lA\9Bų2(l'%J=Bĭ p\ќn4.%%.SMII.T8= DI(Rl BMII
00000200 0000210 00000230 00000240 00000250 00000260 00000270 00000280 00000280 00000280 00000280 00000280 00000280 00000220 00000220 00000250 00000250 00000310 00000320	32 AE 4E 6C 70 7F 80 1C 00 15 F4 00 AA 3D 65 74 74 2C 20 6E	BC 66 9A C0 5C 49 00 00 00 00 00 00 00 00 00 00 00 00 00	C4 D7 3E 5C 9D 28 00 00 00 00 00 00 00 00 00 24 45 20 69 69 20 43 69	A3 22 7C 39 6E 52 00 00 00 00 00 00 00 00 00 00 00 00 00	28 17 74 22 34 01 EC 03 00 5A 14 28 28 29 46 45 6F 66 4C 4E 73	6D D0 66 F6 09 00 00 56 00 00 00 00 00 00 00 00 00 00 00 00 00	29 D1 E5 32 25 00 00 00 83 00 00 83 00 00 83 66 62 69 3D 3D 3D 74	D3 AD 28 25 00 00 00 78 00 00 00 00 00 00 00 00 00 00 00 00 00	C6 5C 5S 1B 6C 00 A0 01 1C 14 27 63 20 63 20 63 45 41 72	71 EF D1 25 33 01 00 00 36 00 97 75 00 00 00 00 00 00 00 00 00 00	DA D1 26 4A 4D 00 00 00 00 00 00 00 98 9F 46 72 43 61 46 64 64	AA A2 41 D8 00 00 00 29 00 17 7A 00 00 00 00 00 00 00 00 00 00	56 83 04 42 2E 14 D8 38 00 A8 00 B7 69 79 65 74 53 6D	8E 19 F7 F2 00 00 00 00 00 00 00 00 00 00 00 00 00	5F 0A 1E 10 38 00 00 00 00 FF 00 9A 55 6C 70 72 65 2C 69 6F	02 3E BD 5F 2D 00 00 00 00 00 00 00 00 00 00 00 00 00	2jДJ(m) УЖqЪЄVЪ @fЧ".PC-\nCўŕ.> Nѣ> tfe=EC&A.s.S lA\9Bų2(l'%J-Bĭ p\źn4.%%.SMII.T8= DI(Rl BMII BMII C.Vix.6T)ÉQЯ. @d C.L.E.F.S.F.il. e.E.F.S.F.il. e.E.F.S.F.il. e.E.F.S.F.il. e.E.F.S.F.il. e.E.F.S.F.il. e.E.F.S.F.il. e.E.F.S.F.il. c.L.E.F.S. .C.N.=A.d.m.i.
00000200 0000210 0000220 0000230 0000240 0000250 0000250 0000270 0000220 00000280 00000280 00000280 00000280 00000220 00000220 00000250 00000250 00000310 00000320 00000330	32 AE 4C 70 7F 80 1C 00 15 F4 00 0 AA 3D 65 74 74 2C 20 6E 72	BC 66 9A C0 5C 49 00 00 00 00 00 00 00 00 00 00 00 00 00	C4 D7 3E 5C 9D 28 00 00 00 00 00 00 00 24 45 20 69 20 43 69 20 43 69 00	A3 22 7C 39 6E 52 00 00 00 00 00 00 00 00 00 00 00 00 00	28 17 74 02 34 01 EC 03 00 5A 14 28 09 46 45 6F 66 4C 4E 73 35	6D D0 66 F6 09 00 00 56 00 00 00 00 00 00 00 00 00 00 00 00 00	29 D1 E5 32 25 00 00 00 83 00 00 83 00 00 83 66 65 69 3D 3D 3D 74 88	D3 AD 28 25 00	C6 5C C5 A5 B6 C00 A0 01 1C 14 27 63 20 63 20 63 45 41 72 B6	71 EF D1 25 53 01 00 00 97 75 00 00 00 00 00 00 00 00 00 00 00 00 00	DA D1 26 4A 4D 00 00 00 54 00 98 95 46 72 43 61 46 64 61 32	AA A2 41 D8 00 00 29 00 29 00 17 7A 00 00 00 00 00 00 00 00 00 00 00 00	56 83 04 42 2E 14 D8 38 00 A8 00 B7 4F 69 79 65 74 53 6D 74 EA	8E 19 E7 BF F2 00 00 00 51 00 00 00 00 00 00 00 00 00 00 00 00 00	5F 0A 1E 10 38 00 00 00 00 FF 00 9A 55 6C 70 72 65 2C 69 6F 22	02 3E BD 5F 2D 00 00 00 00 00 00 00 00 00 00 00 00 00	2jДJ(m) УЖqЪЄVЪ @fΨ".PC-\nCўŕ.> Nѣ> tfe-EC&A.s.S lA\9Bų2(l'%J-Bĩ p\źn4.%%.SMII.T8- DI(Rl BMII BMII C.Vix.6T)ÉQЯ. @d eG\$JЫЩХЎ.cuµ2O.U. =.E.F.SF.il. eE.n.c.r.y.p. t.i.o.nC.er. t.i.f.i.c.a.t.e. ,L.=.E.F.S., .C.N.=.A.d.m.i. n.i.s.t.r.a.t.o.
00000200 0000210 0000220 00000230 00000240 00000250 00000260 00000270 00000280 00000280 00000280 00000280 00000280 00000220 00000220 00000250 00000250 00000310 00000320 00000330	32 AE 4C 70 7F 80 1C 00 15 F4 00 65 74 74 2C 20 6E 72 19	BC 66 9A C0 5C 49 00 00 00 00 00 00 00 00 00 00 00 00 00	C4 D7 3E 5C 9D 28 00 00 00 00 00 24 45 20 43 69 20 43 69 00 E9	A3 22 7C 39 6E 52 00 00 00 00 00 00 00 00 00 00 00 00 00	28 17 74 22 34 01 EC 03 00 5A 46 45 66 45 66 45 66 42 73 35 98	6D D0 66 F6 09 00 00 00 56 00 00 00 00 00 00 00 00 00 00 00 00 00	29 D1 E5 32 25 00 00 00 00 83 00 00 00 83 65 65 65 3D 3D 74 85 7	D3 AD 28 25 00 00 00 00 00 00 00 00 00 00 00 00 00	C6 5C 5S 1B 6C 00 A0 01 1C 14 27 63 20 63 20 63 45 41 72 B6 85	71 EF D1 25 53 01 00 00 97 75 00 00 00 00 00 00 00 00 00 00 00 00 00	DA D1 26 4A 4D 00 00 00 54 00 98 9F 46 43 61 46 61 32 96	AA A2 41 D8 00 00 29 00 29 00 17 7A 00 00 00 00 00 00 00 00 00 00 00 00 00	56 83 04 42 2E 14 08 38 00 A8 00 B7 4F 69 79 65 74 53 6D 74 53 6D 74	8E 19 E7 F2 00 00 00 51 00 00 00 00 00 00 00 00 00 00 77 EF	5F 0A 1E 10 38 00 00 00 00 FF 00 9A 55 6C 70 72 65 2C 69 6F 22 99	02 3E BD 5F 2D 00 00 00 00 00 00 00 00 00 00 00 00 00	2 jДJ (m) УЖqЪЄVЪ @fΨ".PC-\nCўŕ.> Nѣ> tfe=EC&A.s.S lA\9Bų2(I'&J-Bĭ p\kn4.%%.SMII.T8= DI(Rl bM b
00000200 0000210 0000220 0000230 0000240 0000250 0000260 0000280 0000280 0000280 0000280 0000280 0000220 0000220 0000020 00000250 00000250 00000310 00000310 00000320 00000330	32 AE 4C 70 7F 80 1C 00 15 F4 00 AA 3D 65 74 2C 20 6E 72 19 7E	BC 66 9A C0 5C 49 00 00 00 00 00 00 00 00 00 00 00 00 00	C4 D7 3E 5C 9D 28 00 00 00 00 00 24 45 20 43 69 20 43 69 20 43 69	A3 22 39 6E 52 00 00 00 00 8A 00 00 00 00 00 00 00 00 00 00 00 00 00	28 17 74 22 34 01 EC 03 00 5A 45 45 46 45 46 46 46 46 73 35 98 20	6D D0 66 F6 09 00 00 00 56 00 00 00 00 00 00 00 00 00 00 00 00 00	29 D1 E5 32 25 00 00 00 83 00 00 83 00 00 83 65 65 30 30 74 85 7 82	D3 AD 28 25 00 00 00 00 00 00 00 00 00 00 00 00 00	C6 5C 5S 1B 6C 00 A0 01 1C 14 27 63 20 63 20 63 20 63 45 41 72 B6 85 C0	71 EF D1 25 53 01 00 00 97 75 00 00 00 00 00 00 00 00 00 00 00 00 00	DA D1 26 4A 4D 00 00 00 54 00 98 9F 46 72 43 61 46 61 32 96 26	AA A2 41 D8 00 00 29 00 29 00 17 7A 00 00 00 00 00 00 00 00 00 00 00 00 00	56 83 04 42 2E 14 08 38 00 B7 4F 69 79 65 74 53 6D 74 53 6D 74 2E 80 25 80 74 53 80 74 53 80 74 53 80 74 53 80 74 74 53 80 74 74 74 74 74 74 74 74 74 74 74 74 74	8E 19 F7 F2 00 00 00 51 00 00 00 00 00 00 00 00 00 00 00 77 FF 71	5F 0A 1E 10 38 00 00 00 00 FF 00 9A 55 6C 70 72 65 2C 69 6F 22 99 0F	02 3E BD 5F 2D 00 00 00 00 00 00 00 00 00 00 00 00 00	2 jДJ (m) УЖqЪЄVЪ @fΨ".PC-\nCўŕ.> Nѣ> tfe=EC&A.s.S lA\9Bu2(I'&J-Bĭ p\kn4.%%.SMU.T8= DI(Rl bMU bM c
00000200 0000210 0000220 0000230 0000240 0000250 00000260 00000270 00000280 00000280 00000280 00000280 00000280 00000200 00000200 00000250 00000250 00000310 00000310 00000320 00000340 00000350	32 AE 4C 70 7F 80 1C 00 15 F4 00 AA 3D 65 74 74 2C 20 6E 72 19 7E AC	BC 66 9A C0 5C 49 00 00 00 00 00 00 00 00 00 00 00 00 00	C4 D7 3E 5C 9D 28 00 00 00 00 00 24 45 20 69 69 20 43 69 00 E9 17	A3 22 39 6E 52 00 00 00 00 00 00 00 00 00 00 00 00 00	28 17 74 22 34 01 EC 03 00 5A 46 45 6F 66 66 66 66 67 35 98 20 71	6D D0 66 F6 09 00 00 56 00 00 00 00 00 00 00 00 00 00 00 00 00	29 D1 E5 32 25 00 00 00 83 00 00 83 66 66 69 3D 3D 74 48 57 82 34	D3 AD 28 25 00 00 00 00 00 00 00 00 00 00 00 00 00	C6 5C 5S 1B 6C 00 A0 01 1C 14 27 63 20 63 20 63 45 41 72 B6 85 C0 3E	71 EF D1 25 53 01 00 00 00 00 00 00 00 00 00 00 00 00	DA D1 26 4A 4D 00 00 00 54 00 98 9F 46 72 43 61 46 64 61 32 96 22	AA A2 41 D8 00 00 29 00 29 00 17 7A 00 00 00 00 00 00 00 00 00 00 00 00 00	56 83 04 42 2E 14 08 38 00 B7 4F 69 79 65 74 53 6D 74 53 6D 74 EA 79 CB	8E 19 F7 F2 00 00 00 51 00 00 00 00 00 00 00 00 00 00 00 00 77 FF 71 71	5F 0A 1E 10 38 00 00 00 00 55 6C 70 65 6C 72 65 62 69 6F C2 99 0F 77	02 3E BD 5F 2D 00 00 00 00 00 00 00 00 00 00 00 00 00	2 jДJ (m) УЖqЪЄVЪ @fΨ".PC-\nCўŕ.> Nь> tfe=EC&A.B.S lA\9Bu2(I*J-BĨ p\kn4.%%.SMU.T8= DI(Rl bMUI bMUI c2Vix.6T) ÉQA. ф QSJEUXЎ.CU12O.U. =.E.F.S. F.i.l. e. E.n.C.r.y.p. t.i.o.n. C.e.r. t.i.f.i.c.a.t.e. ,L.=E.F.S., .C.N.=A.d.m.i. n.i.s.t.r.a.t.o. r5>H ¶B2.kwB3 .DňюDDW/ў-yn™b ~ŕ ЯI¶AC&Jq.&
00000200 0000210 0000220 0000220 0000240 0000250 00000260 00000280 00000280 00000280 00000280 00000280 00000280 00000200 00000250 00000250 00000310 00000310 00000320 00000350 00000360	32 AE 4C 70 7F 80 1C 00 15 F4 00 AA 3D 65 74 74 2C 20 6E 72 19 7E AC 14	BC 66 9A C0 5C 49 00 00 00 00 00 00 00 00 00 00 00 00 00	C4 D7 3E 5C 9D 28 00 00 00 00 00 24 45 20 69 69 20 43 69 00 E9 17 11 D7	A3 22 7C 39 6E 52 00 00 00 00 00 00 00 00 00 00 00 00 00	28 17 74 22 34 01 EC 03 00 5A 46 45 6F 66 66 66 66 67 35 98 20 71 C9	6D D0 66 F6 09 00 00 56 00 00 00 00 00 00 00 00 00 00 00 00 00	29 D1 E5 32 25 00 00 00 83 00 00 83 65 62 69 3D 74 48 57 82 34 75	D3 AD 28 25 00 00 00 00 00 00 00 00 00 00 00 00 00	C6 5C 5C 1B 6C 00 A0 01 1C 14 27 63 20 63 20 63 20 63 45 41 72 86 85 C0 3E 28	71 EF D1 25 30 00 00 00 00 00 00 00 00 00 00 00 00	DA D1 26 4A 4D 00 00 00 54 00 98 9F 46 72 43 61 46 64 61 32 96 26 22 1A	AA A2 41 D8 00 00 29 00 29 00 17 7A 00 00 00 00 00 00 00 00 00 00 00 00 00	56 83 04 42 2E 14 08 38 00 A8 00 B7 4F 69 79 65 74 53 6D 74 54 50 74 28 60 74 28 60 74 53 60 74 53 60 74 54 53 74 55 74 55 74 55 74 74 74 75 75 76 76 76 76 76 76 76 76 76 76 76 76 76	8E 19 F7 F2 00 00 00 51 00 00 00 00 00 00 00 00 00 00 00 00 77 FF 71 39	5F 0A 1E 10 38 00 00 00 55 6C 70 25 6C 70 25 66 70 72 65 62 69 67 72 99 0F 77 24	02 3E BD 5F 2D 00 00 00 00 00 00 00 00 00 00 00 00 00	2 jДJ (m) УЖqЪЄVЪ @fΨ".PC-\nCўŕ.> Nѣ> tfe=EC&A.s.S lA\9Bu2(I*J-Bĩ p\źn4.%%.SMU.T8= DI(Rl bMUI bMUI c2Vix.6T) ÉQЯ. ф QSJEUXЎ.CUU2O.U. =.E.F.SF.il. e. E.n.C.r.y.p. t.i.o.nC.e.r. t.i.f.i.c.a.t.e. ,L.=E.F.S., .C.N.=A.d.m.i. n.i.s.t.r.a.t.o. r5>H ¶B2.kwB3 .DňюDDW/ў-yn™b ~ŕ ЯI¶AC&.Jq.& qq{4]>3¶qw,
00000200 0000210 0000220 0000230 0000240 0000250 00000260 00000280 00000280 00000280 00000280 00000280 00000200 00000200 00000200 00000250 00000310 00000310 00000320 00000330 00000350 00000370 00000380	32 AE 4C 70 7F 80 1C 00 15 F4 00 AA 3D 65 74 74 2C 20 6E 72 19 7E AC 14 32	BC 66 9A C0 5C 49 00 00 00 00 00 00 00 00 00 00 00 00 00	C4 D7 3E 5C 9D 28 00 00 00 00 24 45 20 69 69 20 43 69 00 E9 17 11 D7 E4	A3 22 7C 39 6E 52 00 00 00 00 00 00 00 00 00 00 00 00 00	28 17 74 22 34 01 EC 03 00 5A 14 28 D9 46 45 6F 66 66 4C 73 35 98 20 71 C9 0E	6D D0 66 F6 09 00 00 56 00 00 00 00 00 00 00 00 00 00 00 00 00	29 D1 E5 32 25 00 00 00 83 00 00 83 65 65 69 30 74 48 57 82 34 75 FF	D3 AD 28 25 00 00 00 00 00 00 00 00 00 00 00 00 00	C6 5C 5C 1B 6C 00 A0 01 1C 14 27 63 20 63 20 63 20 63 45 41 72 86 85 C0 3E 28 05	71 EF D1 25 53 01 00 00 00 00 00 00 00 00 00 00 00 00	DA D1 26 4A 4D 00 00 00 54 00 98 9F 46 72 43 61 46 64 61 32 96 22 22 1A 4E	AA A2 41 D8 00 00 29 00 29 00 17 7A 00 00 00 00 00 00 00 00 00 00 00 00 00	56 83 04 42 2E 14 08 38 00 B7 4F 69 79 65 74 53 6D 74 53 6D 74 2B 6D 74 2B 6D 74 2B 6D 74 79 86 79 86 79 86 80 74 79 80 79 80 70 74 70 70 74 70 70 70 70 70 70 70 70 70 70 70 70 70	8E 19 F7 F2 00 00 51 00 51 00 00 00 00 00 00 00 00 00 00 77 FF 71 39 E2	5F 0A 1E 10 38 00 00 00 55 6C 70 25 6C 70 25 6C 72 65 62 69 6F C2 99 0F 77 24 3D	02 3E 5F 2D 00 00 00 00 00 00 00 00 00 00 00 00 00	2 jДJ (m) УЖqЪЄVЪ @fΨ".PC-\nCўŕ.> Nѣ> tfe=EC&A.s.S lA\9Bu2(I*J-Bĩ p\źn4.%%.SMU.T8= DI(Rl bM
00000200 0000210 0000220 0000230 0000240 0000250 00000260 00000280 00000280 00000280 00000280 00000280 00000200 00000200 00000200 00000270 00000310 00000310 00000310 00000320 00000350 00000350 00000370 00000380	32 AE 4C 70 7F 80 1C 00 15 F4 00 AA 3D 65 74 74 2C 20 6E 72 19 7E AC 14 32 8E	BC 66 9A C0 5C 49 00 00 00 00 00 00 00 00 00 00 00 00 00	C4 D7 3E 5C 9D 28 00 00 00 00 00 24 45 20 69 20 43 69 00 20 43 69 00 E9 17 11 D7 E4 55	A3 22 39 6E 52 00 00 00 00 00 00 00 00 00 00 00 00 00	28 17 74 22 34 01 EC 03 00 5A 14 28 D9 46 45 6F 66 6 6 6 6 6 73 35 98 20 71 C9 0E 1A	6D D0 66 F6 09 00 00 56 00 00 00 00 00 00 00 00 00 0	29 D1 E5 32 25 00 00 00 83 00 00 83 00 83 66 69 30 30 30 30 30 32 74 48 57 82 34 75 FF 25	D3 AD 28 25 00 00 00 00 00 00 00 00 00 00 00 00 00	C6 5C 5C 1B 6C 00 A0 01 1C 14 27 63 20 63 20 63 20 63 20 63 20 63 25 28 5 25 25	71 EF D1 25 30 00 00 00 00 00 00 00 00 00 00 00 00	DA D1 26 4A 4D 00 00 54 00 98 9F 46 72 43 61 46 64 64 61 32 96 22 22 1A 42 27	AA A2 41 D8 00 00 29 00 29 00 17 7A 00 00 00 00 00 00 00 00 00 00 00 00 00	56 83 04 42 2E 14 08 38 00 87 4F 69 79 65 74 53 6D 74 53 6D 74 2B 6D 24 79 65 47 60 74 53 6D 74 60 74 60 74 60 74 60 74 60 74 60 74 60 74 60 74 75 60 74 76 60 76 76 76 76 76 76 76 76 76 76 76 76 76	8E 19 F7 F2 00 00 51 00 51 00 00 00 00 00 00 00 00 00 00 77 FF 71 39 E2 23	5F 0A 1E 10 38 00 00 00 55 6C 70 25 6C 70 25 66 72 65 62 20 69 67 72 24 3D EF	02 3E 5F 2D 00 00 00 00 00 00 00 00 00 00 00 00 00	2 jДJ (m) Y%qbeVh @f4".PC-\nCўŕ.> Nь> tfe=EC&A.s.S lA\9Bu2(I*J-Bĭ p\źn4.%%.SMU.T8= DI(Rl bM
00000200 0000210 0000220 0000230 0000240 0000250 00000260 00000280 00000280 00000280 00000280 00000280 00000280 00000270 00000270 00000270 00000310 00000310 00000310 00000310 00000320 00000320 00000340 00000350 00000380 00000380	32 AE 4C 70 7F 80 1C 00 15 F4 00 AA 3D 65 74 74 2C 20 6E 72 19 7E AC 14 32 8E C0	BC 66 9A C0 5C 49 00 00 00 00 00 00 00 00 00 00 00 00 00	C4 D7 3E 5C 9D 28 00 00 00 00 00 24 45 20 69 20 43 69 20 43 69 9 20 20 17 11 D7 E4 55 D3	A3 22 7C 39 6E 52 00 00 00 00 00 00 00 00 00 00 00 00 00	28 17 74 22 34 01 EC 03 00 5A 14 28 09 46 45 6F 66 4C 23 35 98 20 71 C9 0E 1A FA	6D D0 66 F6 09 00 00 56 00 00 00 00 00 00 00 00 00 0	29 D1 E5 32 25 00 00 00 B3 00 00 B3 00 83 66 69 30 30 30 30 30 30 74 48 57 82 34 75 FF 25 0F	D3 AD 28 25 00 00 78 00 00 00 00 00 00 00 00 00 00 00 00 00	C6 5C 5C 1B 6C 00 A0 01 1C 14 27 63 20 63 20 63 20 63 20 63 20 63 25 28 5 25 25	71 EF D1 25 30 00 00 75 00 00 00 00 00 00 00 00 00 00 00 00 00	DA D1 26 4A 4D 00 00 54 00 98 9F 46 72 43 61 46 64 64 61 32 96 22 22 1A 42 27	AA A2 41 D8 00 00 29 00 29 00 17 7A 00 00 00 00 00 00 00 00 00 00 00 00 00	56 83 04 42 2E 14 08 38 00 87 4F 69 79 65 74 53 6D 74 53 6D 74 2B 6D 24 79 65 47 60 74 53 6D 74 60 74 60 74 60 74 60 74 60 74 60 74 60 74 60 74 75 60 74 76 60 76 76 76 76 76 76 76 76 76 76 76 76 76	8E 19 F7 F2 00 00 51 00 51 00 00 00 00 00 00 00 00 00 00 77 FF 71 39 E2 23	5F 0A 1E 10 38 00 00 00 55 6C 70 25 6C 70 25 66 72 65 62 20 69 67 72 24 3D EF	02 3E 5F 2D 00 00 00 00 00 00 00 00 00 00 00 00 00	2jДJ (m) УЖqЪЄVЪ @fΨ".PC-\nCўŕ.> Nѣ> tfe=EC&A.s.S lA\9Bu2(I*J-Bĭ p\źn4.%%.SMU.T8= DI(Rl bM

\$EFS attribute size

Computer SID and user number. It specifies folder where EFS stores certificates. In order to get folder name EFS makes some manipulations:

5A56B378 1C365429 A851FF09 D040000 - data stored in \$EFS,

78B3565A 2954361C 09FF15A8 000004D0 - reversed

2025018970-693384732-167712168-1232 - converte to decimal

S-1-5-21-2025018970-693384732-167712168-1232 - SID prefix added

So, the folder will be %User Profile% Application Data Microsoft Crypto RSA S-1-5-21-2025018970-693384732-167712168-1232

Public key thumbprint

Private key GUID (also used as container name). This name EFS uses when it aquires context from CryptoAPI provider. If there's only one DDFin \$EFS attribute, container name can be figured out from \$EFS (this field), but as more users added to the file (more DDFs or DRFs), PK GUID is not stored for all of them and must be retrieved from certificate storage based on public key thumbprint.

Cryptographic provider name = Microsoft Base Cryptographic Provider v.1.0

User name, to whom current DDF or DRF belongs

Encrypted FEK. Usually FEK is 128-bit long (in case of DESX) but since it's encrypted with 1024-bit RSA key, its encrypted length is 1024 bits.

EFS - Encrypting File System. Encrypted Files and Folders (NTFS5 only)

Issues with EFS

Temporary file is not erased. When EFS encrypts file, it copies its contents into temporary hidden file named Efs0.tmp in the same folder,

as encrypting file. Then, it encrypts plain text by blocks and writes encrypted data into original file. After the process is done, temporary file is deleted. The problem is that EFS simply marks it as deleted without actually erasing its contents, which makes possible easy access to unprotected data by <u>low-level data recovery software like Active@</u> <u>Undelete</u>. Solution - to wipe free disk space. Usually, even if plain text overwritten ones, small magnetic traces remain detectible, thus giving a chance to read erased data with proper equipment. To minimize this possibility, use commercially available software providing sophisticated <u>data erasing algorithms like Active@ Eraser</u> or <u>ZDelete.NET</u>.

File names in encrypted folder are not protected. Actually, encrypting folder contents means automatically applying encryption to all files in the folder, not encrypting directory data itself. Since the file name itself could contain sensitive information, it could be a breach in security. One of the solutions would be using encrypted *.zip* archives instead of folders, which are treated by Windows XP almost like folders. Thus, only one file is needed to be encrypted and archived data themselves are harder to crack.

EFS security relies on public/private key pair which is stored on local computer. Windows protects all private keys by encrypting them through **Protected Storage service**. Protected Storage encrypts all private keys with Session Key, derived from 512 bit Master Key, and them stores %User Profile%\Application in Data\Microsoft\Crypto\RSA\User SID. The Master Key is encrypted by Master Key Encryption Key, which is derived from user password by using a Password Based Key Derivation Function and stored in %User Profile%\Application Data\Microsoft\Protect\User SID. Despite the efforts Windows takes to protect keys, the fact, that all information is stored on local computer, gives an attacker, who's got an access to hard drive, a chance to figure out keys and use them to decrypt protected data. The overall security could be significantly enhanced by encrypting private keys with System Key. The syskey.exe utility can be used to store System Key on a floppy disk and remove it from computer. In this case user must insert a diskette with System Key when computer boots up. Nevertheless, this method should be taken with precautions since if key diskette is lost, there's no way to get access to computer.

Forgot Password? Windows XP/2003 password recovery ...

NTFS Sparse Files (NTFS5 only)

A sparse file has an attribute that causes the I/O subsystem to allocate only meaningful (nonzero) data. Nonzero data is allocated on disk, and

non-meaningful data (large strings of data composed of zeros) is not. When a sparse file is read, allocated data is returned as it was stored; non-allocated data is returned, by default, as zeros.

NTFS deallocates sparse data streams and only maintains other data as allocated. When a program accesses a sparse file, the file system yields allocated data as actual data and deallocated data as zeros.

NTFS includes full sparse file support for both compressed and uncompressed files. NTFS handles read operations on sparse files by returning allocated data and sparse data. It is possible to read a sparse file as allocated data and a range of data without retrieving the entire data set, although NTFS returns the entire data set by default.

With the sparse file attribute set, the file system can deallocate data from anywhere in the file and, when an application calls, yield the zero data by range instead of storing and returning the actual data. File system application programming interfaces (APIs) allow for the file to be copied or backed as actual bits and sparse stream ranges. The net result is efficient file system storage and access. Next figure shows how data is stored with and without the sparse file attribute set.

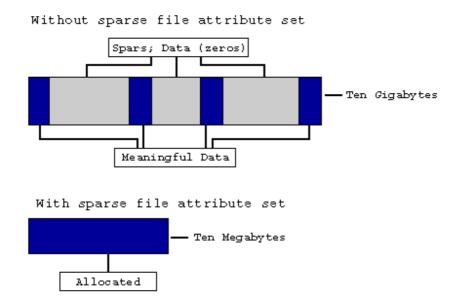


Figure 5-4 Windows 2000 Data Storage

Important

If you copy or move a sparse file to a FAT or a non-Windows 2000 NTFS volume, the file is built to its originally specified size. If the required space is not available, the operation does not complete.

Data Integrity and Recoverability with NTFS

NTFS is a recoverable file system that guarantees the consistency of the volume by using standard transaction logging and recovery techniques. In the event of a disk failure, NTFS restores consistency by running a recovery procedure that accesses information stored in a log file. The NTFS recovery procedure is exact, guaranteeing that the volume is restored to a consistent state. Transaction logging requires a very small amount of overhead.

NTFS ensures the integrity of all NTFS volumes by automatically performing <u>HDD recovery operations</u> the first time a program accesses an NTFS volume after the computer is restarted following a failure.

NTFS also uses a technique called cluster remapping to minimize the effects of a bad sector on an NTFS volume.

Important

If either the master boot record (MBR) or boot sector is corrupted, you might not be able to access data on the volume.

Recovering Data with NTFS

NTFS views each I/O operation that modifies a system file on the NTFS volume as a transaction, and manages each one as an integral unit. Once started, the transaction is either completed or, in the event of a disk failure, rolled back (such as when the NTFS volume is returned to the state it was in before the transaction was initiated).

To ensure that a transaction can be completed or rolled back, NTFS records the suboperations of a transaction in a log file before they are written to the disk. When a complete transaction is recorded in the log file, NTFS performs the suboperations of the transaction on the volume cache. After NTFS updates the cache, it commits the transaction by recording in the log file that the entire transaction is complete.

Once a transaction is committed, NTFS ensures that the entire transaction appears on the volume, even if the disk fails. During recovery operations, NTFS redoes each committed transaction found in the log file. Then NTFS locates the transactions in the log file that were not committed at the time of the system failure and undoes each transaction suboperation recorded in the log file. Incomplete modifications to the volume are prohibited.

NTFS uses the Log File service to log all redo and undo information for a transaction. NTFS uses the redo information to repeat the transaction. The undo information enables NTFS to undo transactions that are not complete or that have an error.

Important

NTFS uses transaction logging and recovery to guarantee that the volume structure is not corrupted. For this reason, all system files remain accessible after a system failure. However, user data can be lost because of a system failure or a bad sector.

Cluster Remapping

In the event of a bad-sector error, NTFS implements a recovery technique called cluster remapping. When Windows 2000 detects a bad-sector, NTFS dynamically remaps the cluster containing the bad sector and allocates a new cluster for the data. If the error occurred during a read, NTFS returns a read error to the calling program, and the data is lost. If the error occurs during a write, NTFS writes the data to the new cluster, and no data is lost.

NTFS puts the address of the cluster containing the bad sector in its bad cluster file so the bad sector is not reused.

Important

Cluster remapping is not a backup alternative. Once errors are detected, the disk should be monitored closely and replaced if the defect list grows. This type of error is displayed in the Event Log.



این مقاله، از سری مقالات ترجمه شده رایگان سایت ترجمه فا میباشد که با فرمت PDF در اختیار شها عزیزان قرار گرفته است. در صورت تمایل میتوانید با کلیک بر روی دکمه های زیر از سایر مقالات نیز استفاده نمایید:



سایت ترجمه فا ؛ مرجع جدیدترین مقالات ترجمه شده از نشریات معتبر خارجی